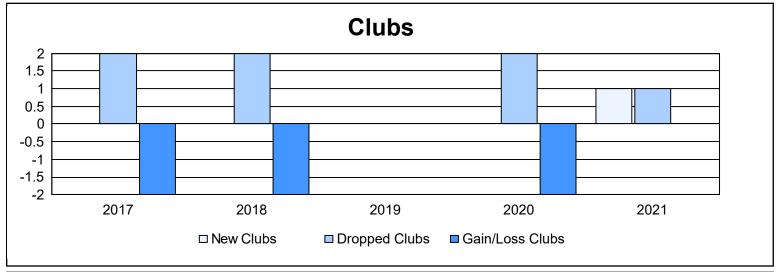
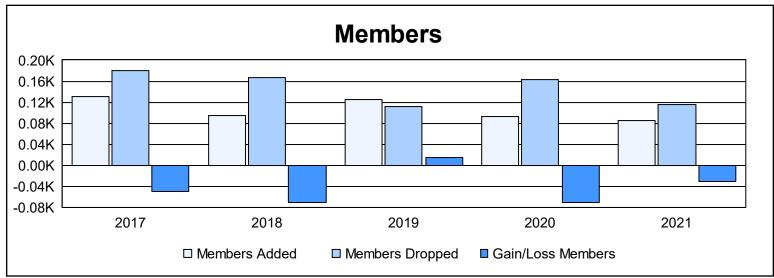
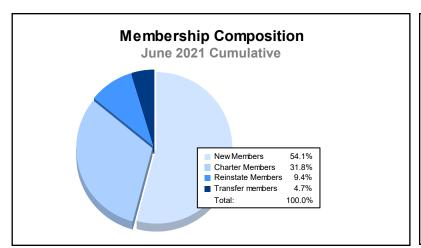
District 29 C

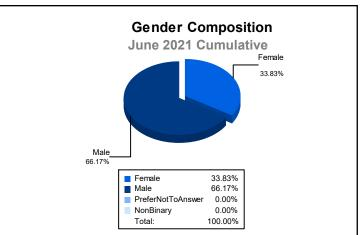
As of June 2021 Cumulative

Year	New Clubs	Dropped Clubs	Gain/ Loss Clubs	New Members	Charter Members	Reinstate Members	Transfer Members	Total Member Added	Total Members Dropped	Gain/ Loss Members
2016-2017	0	2	-2	124	0	2	5	131	180	-49
2017-2018	0	2	-2	84	0	8	3	95	166	-71
2018-2019	0	0	0	117	0	3	5	125	111	14
2019-2020	0	2	-2	61	1	14	16	92	163	-71
2020-2021	1	1	0	46	27	8	4	85	115	-30
Average	0	1	-1	86	6	7	7	106	147	-41









MBR0065 Page 2 of 2 5/10/2022 2:55:47AM